



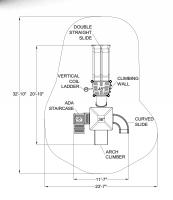
Childforms® FunPlay™ series represents the best value for your park or playground needs. All FunPlay™ modular play structures feature 13 gauge, galvanized uprights with a zinc primer followed by an electrostatically applied, oven cured powder coating. Plastisol coating is .08" - .10" thick and meets all requirements of the CPSIA for lead content. Deck heights range from 12" to 72" and our roto-molded polyethylene slides are offered at either 2' 3' 4' or 6' deck heights (6' spiral slide only).

Childforms® FunPlay™ modular structures feature high pressure cast aluminum clamps with time saving innovations for installers. Childforms® FunPlay™ modular structures also offer unique components and interactive play panels to create the playground of your dreams.

3.5" OD POSTS
36" SQUARE DECKS
24" - 72" SLIDE HEIGHTS
MODULAR IN DESIGN
AVAILABLE IN BLUE OR GREEN

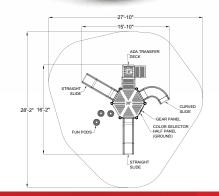


STR-35207-B (Blue Posts) STR-35207-G (Green Posts)Approx. Sq Ft. 578.24
Actual Size 11'-7" x 20'-10"
Use Zone 23'-7" x 32'-10"



STR-35221-B (Blue Posts) STR-35221-G (Green Posts)Approx. Sq Ft. 575.95
Actual Size 15'-10" x 16'2"

Use Zone 27'-10" x 28'-2"



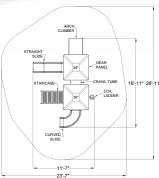
FUNPLAY™ STRUCTURES

3.5" Modular Play Structures

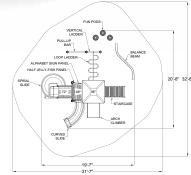




STR-35298-B (Blue Posts) STR-35298-G (Green Posts)Approx. Sq Ft. 517.09
Actual Size 11'-7" x 16'-11"
Use Zone 23'-7" x 28'-11"



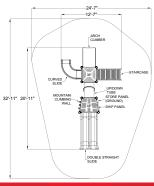
STR-35286-B (Blue Posts) STR-35286-G (Green Posts)Approx. Sq Ft. 715.91
Actual Size 19'-7" x 20'-8"
Use Zone 31'-7" x 32'-8"







STR-35287-B (Blue Posts)
STR-35287-G (Green Posts)
Approx. Sq Ft. 614.94
Actual Size 12'-7" x 20'-11"

Approx. Sq Ft. 614.94 Actual Size 12'-7" x 20'-11" Use Zone 24'-7" x 32'-11"





Play System Components Overview



piece clamp system that provides flexibility in installation. Installation is made simple with the recessed hex that holds the nut in place; a feature that allows the installer to only use a T-40 driver for quicker installation of the clamp. Our clamps have also been designed to prevent movement once installed on the upright post.



Our decks are formed and welded from durable, high strength, 11ga. (.12") steel. Then coated by immersion to ensure 100% coverage, with .08" -.10" thick slip proof, plastisol coating which meets standards of CPSI act of 2008, having less than .1% of critical phthalates.



100% Polyethylene plastic sheets, 3/4" thick, are used for their excellent strength and durability, resistance to delaminating, low moisture absorption, corrosion resistance, and UV stablility.



HARDWARE

Stainless steel hardware is used for all components. The bolts have a torx low profile pan head with a nylon patch on the threads eliminating the need for a thread locking fluid. We also incorporate nylon insert lock nuts to prevent bolts from loosening after installation.

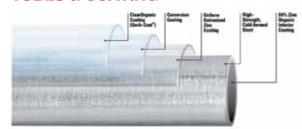
POWDER COATING

Powder coating is applied electrostatically and cured in a temperature controlled oven. A two layer process is used to ensure the highest level of corrosion resistance and bonding. The first layer is a zinc primer applied to 2-3 mils (.002"). The color powder is then applied at 3-5 mils (.003"). UV stabilizers are added for enhanced fade protection.

DESIGN

Our design engineers are CPSI certified and our products are designed around ASTM and CPSC standards. All products are rigorously tested to insure their compliance to the CPSC and ASTM F1487 standards.

TUBES & COATING



We offer both 3.5" and 5" OD upright posts for our FunPlay™ structures. Uprights are 13ga (.095") galvanized Allied Steel with Gatorshield™ for superior strength properties and corrosion protection. Powder coating is added on top for color and added protection.

FUNPLAY™ STRUCTURES

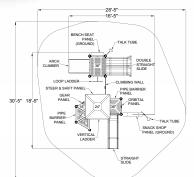
3.5" Modular Play Structures





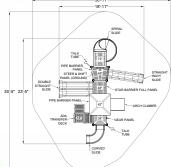
STR-35617-B (Blue Posts) STR-35617-G (Green Posts)

Approx. Sq Ft. 668.43 Actual Size 16'-5" x 18'-5" Use Zone 28'-5" x 30'-5"



STR-35471-B (Blue Posts) STR-35471-G (Green Posts)

Approx. Sq Ft. 745.02 Actual Size 18'-11" x 23'-5" Use Zone 30'-11" x 35'-5"





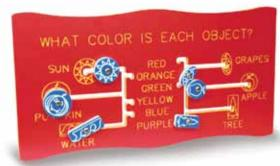
Panel Options

Chidlforms® 3.5" FunPlay™ modular play structures feature all new interactive play panels and climbers. **Our Mountain**Climber allows climbing access to our 48" decks while our **Ground Play Store** activity panel allows for enhanced ground play options. All activity panels, other than the Mountain Climber, are available as free-standing ground play too (see p. 25).


All Panels are available in a choice of Green (Green/Tan/Green or Tan/Green/Tan), or Blue (Blue/White/Blue, or Red/Yellow/Red) plastic.



181-10000-B/G Half Jelly-Fish Panel Assembly



181-07000-B/GColor Selector Panel Assembly




181-04000-B/GHalf Gear Spinner Panel Assembly

FUNPLAY™ STRUCTURES

Panel Options



180-11000-B/G Steer and Shift Panel



180-09000-B/GSpace Panel Assembly



180-04000-B/GGear Robot Panel Assembly



180-08000-B/G Helicopter Panel Assembly

44

Panel Options



180-14000-B/GOrbital Panel Assembly



180-06000-B/GAlphabet Sign Panel Assembly

FUNPLAY™ STRUCTURES

Panel Options



BACK





With increasing awareness of the harmful effects of the sun and the potential for contact burns on play equipment, we have introduced new, fully integrated shades for our Fun Play Structures.

These shades not only make the playground more safe, they make it more comfortable as well. Our shade cloth can reduce play area temperatures by as much as 20 degrees, and reduce harmful UV rays by 90%.

Our shades are specifically designed to match your play structure, and are the wise choice for a safer more comfortable play area.

Glide Elbow-The glide elbow option for shade structures make cloth removal quick and easy in the event of hazardous weather.



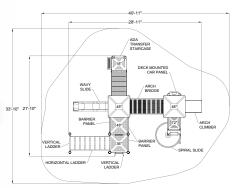


5" Modular Play Structures

5" OD POSTS **48" SQUARE DECKS 36" - 72" SLIDE HEIGHTS MODULAR IN DESIGN AVAILABLE IN BLUE OR GREEN**

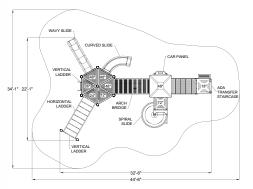
STR-50414-B (Blue Posts) STR-50414-G (Green Posts)

Approx. Sq Ft. 1047.67 Actual Size 28'-11" x 21'-10" Use Zone 40'-11" x 33'-10"



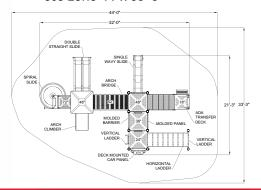
STR-50701-B (Blue Posts) STR-50701-G (Green Posts)

Approx. Sq Ft. 1035.57 Actual Size 32'-6" x 22'-1" Use Zone 44'-6" x 34'1"



STR-50402-B (Blue Posts) STR-50402-G (Green Posts)

Approx. Sq Ft. 1139.22 Actual Size 32' x 21'-3" Use Zone 44' x 33'-3"





find more

FUNPLAY

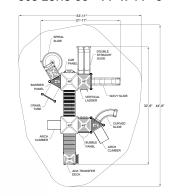
Structures

on our

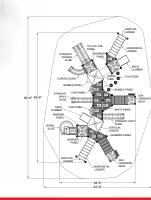
Website

STR-50605-B (Blue Posts) STR-50605-G (Green Posts)

Approx. Sq Ft. 1150.86 Actual Size 21'- 11" x 32'- 8" Use Zone 33'- 11" x 44'- 8"



STR-50T09-B (Blue Posts) STR-50T09-G (Green Posts)Approx. Sq Ft. 1949.51
Actual Size 28'-6" X 48'-6"
Use Zone 40'-6" X 60'-6"











FUNPLAY™ FITNESS UNITS

Freestanding Fitness Equipment



FIT-00001 Back Stretcher



FIT-00002 Sit-Up Bench




FIT-00003 Pull Up/Dip Station



FIT-00004 S-Jump Beam



FIT-00005 Cross Country Trainer



FIT-00006 Seated Row/Seated Press Combo



FIT-00007 Multi-Stretch



FIT-00008 Oblique Isolator



FIT-00009 Seated Row



FIT-00010 Seated Press-Double




FIT-00011 Lateral Pull Down Double

Early Movers[™]

Childforms® introduces our NEWEST line of playground equipment! Early MoversTM. These units offer tremendous value, for smaller spaces and tight budgets, BIG PLAY VALUE! Early MoversTM feature a smaller use zone and can be easily self-installed in hours on your site.

See Our
Website for
Installation
Video & More
Choices










Early Childhood Play Structures



TOP VIEW



STR-EM003Actual Size 15' x 10'
Use Zone 27' x 22'



STR-EM001 Actual Size 12' x 4' Use Zone 24' x 16'

TOP VIEW



20



STR-EM002 Actual Size 11' x 10' Use Zone 23' x 22'





TOP VIEW



STR-EM004 Actual Size 16' x 18' Use Zone 28' x 30'

Childshapers™

els. Additionally, these units are typically **IN STOCK** and available for our **QUICK SHIP** program.

DESIGNED FOR 2-5 YEAR OLDS

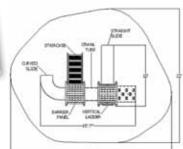
36" DECK HEIGHTS

2 1/4" UPRIGHTS









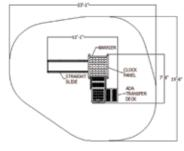
STR-CSC04 (Pictured Above) STR-CSC04-TM

Actual Size 15'-7" x 10'-0" Approx. Sq. Ft. 451.9 Use Zone 26'-7" x 22'-0" Weight 975 lbs.



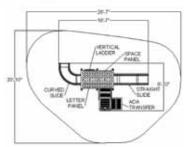
STR-CSA01 STR-CSA01-TM (Pictured)

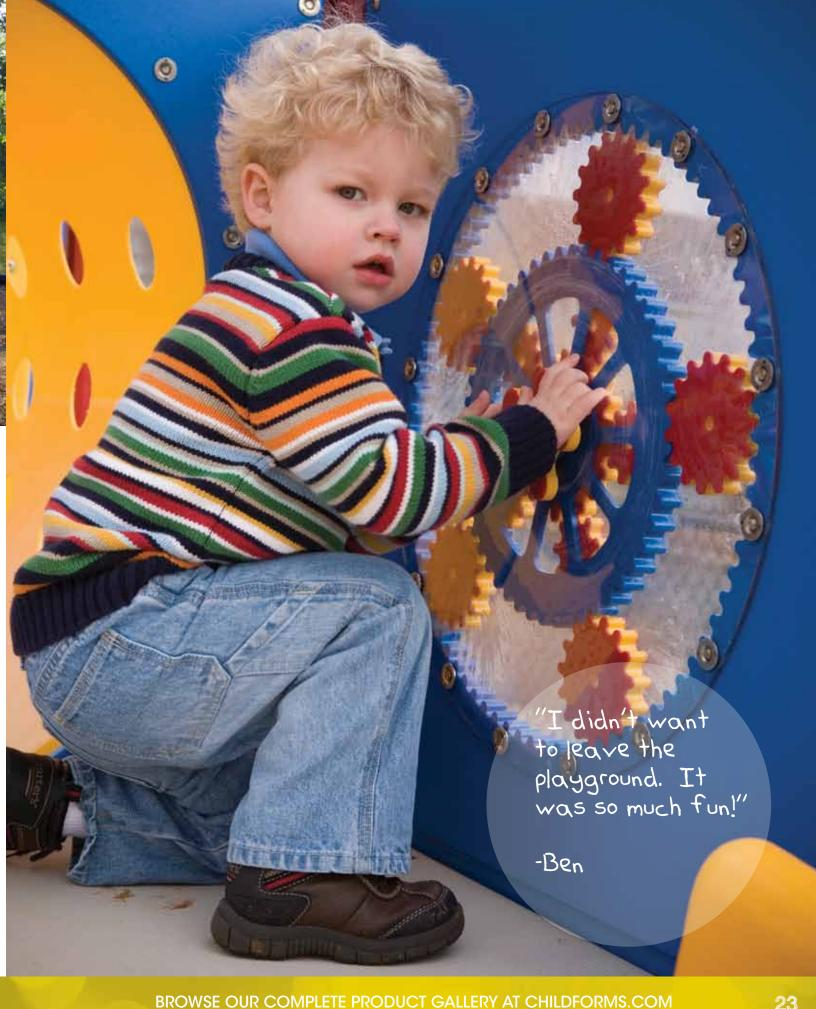
Approx. Sq. Ft. 364.58 Use Zone 23'-1" x 19'-8" Weight 585 lbs.





STR-CSB00 STR-CSB00-TM (Pictured) Actual Size 8'-10" x 16'-7" Approx. Sq. Ft. 456.28 Use Zone 20'-10" x 28' 7" Weight 845 lbs.







FREESTANDING PANEL CLIMBERS

Children Love to climb and challenge themselves. Childforms® Climbing panels encourage this in all ages. Available in 5' and 7.5' heights; it is easy to buy one for each age group or interlock a number of panels for a variety of configurations.

3 Panel 7.5' Climbing Wall **CLM-00001**

Actual Size 55" x 3.5" Weight 130 lbs.

3 Panel 7.5' Add-a-Wall **CLM-00003** Actual Size 51.5" x 3.5" Weight 130 lbs.

2 Panel 5.5' Climbing Wall **CLM-00002**Actual Size 55" x 3.5"
Weight 141 lbs.

2 Panel 5.5' Add-a-Wall **CLM-00004** Actual Size 51.5" x 3.5" Weight 113 lbs.



FREE STANDING PLAY

FUNPLAY™ GROUND PLAY

Why should you have to sacrifice play value when you are on a budget? Childforms® offers small spaces a solution for play. Our Ground Play line utilizes our Play Panels and FunTubesTM. This is yet another option for smaller spaces and budgets, and many do not require surfacing!



PAN-35602-B (Blue Posts)
PAN-35602-G (Green Posts)
Actual Size 4'-10" x 9'-6"
Use Zone N/A



PAN-35102-B (Blue Posts)
PAN-35102-G (Green Posts)
Actual Size 9'-3" x 8'-5"
Use Zone 21'-3" x 20'-5"



PAN-35302-B (Blue Posts)
PAN-35302-G (Green Posts)
Actual Size 9'-1" x 4'-10"
Use Zone 21'-1" x 16'-10"



PAN-35401-B (Blue Posts)
PAN-35401-G (Green Posts)
Actual Size 10'-6" x 2'-2"
Use Zone N/A



PAN-35501-B (Blue Posts)
PAN-35501-G (Green Posts)
Actual Size 6" x 15'-5"
Use Zone N/A



PAN-35404-B (Blue Posts) PAN-35404-G (Green Posts)Actual Size 10'-8" x 7'-2"
Use Zone 22'-8" x 19'-2"



PAN-35402-B (Blue Posts) PAN-35402-G (Green Posts)Actual Size 8'-11" x 3'-6"
Use Zone 20'-11" x 15'-6"




PAN-35403-B (Blue Posts)
PAN-35403-G (Green Posts)
Actual Size 7'-8" x 7'-2"
Use Zone 19'-8" x 19'-2"

SEE MORE PANEL CHOICES ON P10-13.

TRIKETOWN™

Welcome to the smallest town around, Childforms® Trike Town™ This miniature city builds character, social skills, and promotes both pretend and interactive play. Children can ride around town shopping at our Mini Mart, filling up at our Gas Station, dining at Dino's Diner, and stopping in for a sundae at the famous, Trike Town Ice Cream Parlor! With so much to do, this town is sure to keep those little ones busy! If your site conditions do not accommodate trike town, check out our Roundwego™ on pg 27.







Talk Tubes TLK-00001-B (Blue) **TLK-00001-G (Green)** *Can be added to any Play structure

Gas Station TRK-00004-B/G Actual Size 4' 4" x 2"



Handicap Sign

TRK-S00004-B/G



TRK-S00005-B/G



TRK-S00001-B/G







Speed Limit Sign TRK-S00003-B/G



Convenience Store TRK-00003-B/G Actual Size 7'5" x 3'5"

26



Police Station TRK-00002-B/G Actual Size 4'5" x 8"



One Way Sign

TRK-S00002-B/G

Snack Shop TRK-00005-B/G Actual Size 7'5" x 8"



Ice Cream Stand TRK-00001-B/G Actual Size 4'5" x 8"

FREE STANDING PLAY

ROUNDWEGO™

Childforms® RoundWeGo™ is the perfect playground addition for any Early Childhood playground. Five seats allow for multiple play and social interaction while pedaling increases leg strength and builds balance for young walkers. These play structures can be used

indoors or out; perfect for day cares, churches and Head Start programs. Recommended Ages 2-5

CYL-00001

Actual Size 6' 2" x 6'2" Use Zone: 18' 2" x 18' 2" Weight 208 lbs.



FUNTUBES™

Childforms® FunTubes™ enable children to enhance their social skills while developing their imagination. FunTube™ is oblong in shape providing easy access with an entry point that is 30" high; Single ventilation holes are installed in any multiple tube setting to allow for ease of supervision. Recommended Ages 2-5



Extended/curve FunTube™ with Two Face Entrances TUB-00009

Actual Size 3' x 6'6" x 4' Use Zone 15' x 18'6"



4-way "S" FunTube™ TUB-00012 Actual Size 7'2" x 12'6" x 4' Use Zone 19'2" x 24'6"

Single FunTube™ with Two Face Entrances TUB-00007 Actual Size 3' x 2'8" x 4'

Use Zone 15' x 14' 8"

Double FunTube™ with Two Face Entrances (Not Pictured) **TUB-00008** Actual Size 3' x 5'2" x 4' Use Zone 17'2" x 15'



BROWSE OUR COMPLETE PRODUCT GALLERY AT CHILDFORMS.COM





FREE STANDING SLIDES

Free standing slides are a great addition to a playground with limited space. Units are available in 4' and 5' deck heights and can be coupled with straight, wavy, curved or double slide configurations. Sturdy stairs, wide decks and sit down areas make these slides the best in the industry.



4' Wavy Slide SLD-35402-B (Blue Posts) SLD-35402-G (Green Posts) Actual Size 4'4" x 12'7" Use Zone 16'4" x 24'7" Weight 280 lbs.

4' Double Straight Slide SLD-35404-B (Blue Posts) SLD-35404-G (Green Posts) Actual Size 4'4" x 13'1" Use Zone 16'4" x 25'1" Weight 300 lbs.

4' Double Curved SLD-35406-B (Blue Posts) SLD-35406-G (Green Posts) Actual Size 6'9" x 12'1" Use Zone 18'9" x 24'1" Weight 310 lbs.



Childforms® FunPods™ offer footing, balance and coordination challenges. These slip resistant pods are 14" in diameter and constructed of polyethylene and are available in groups of (5) or (10) for your playground needs. Recommended Ages 2-12

> 5 Piece Funpods™ **BAL-00005-B (Blue Posts/Yellow Tops) BAL-00005-G (Green Posts/Tan Tops)** Weight 90 lbs.

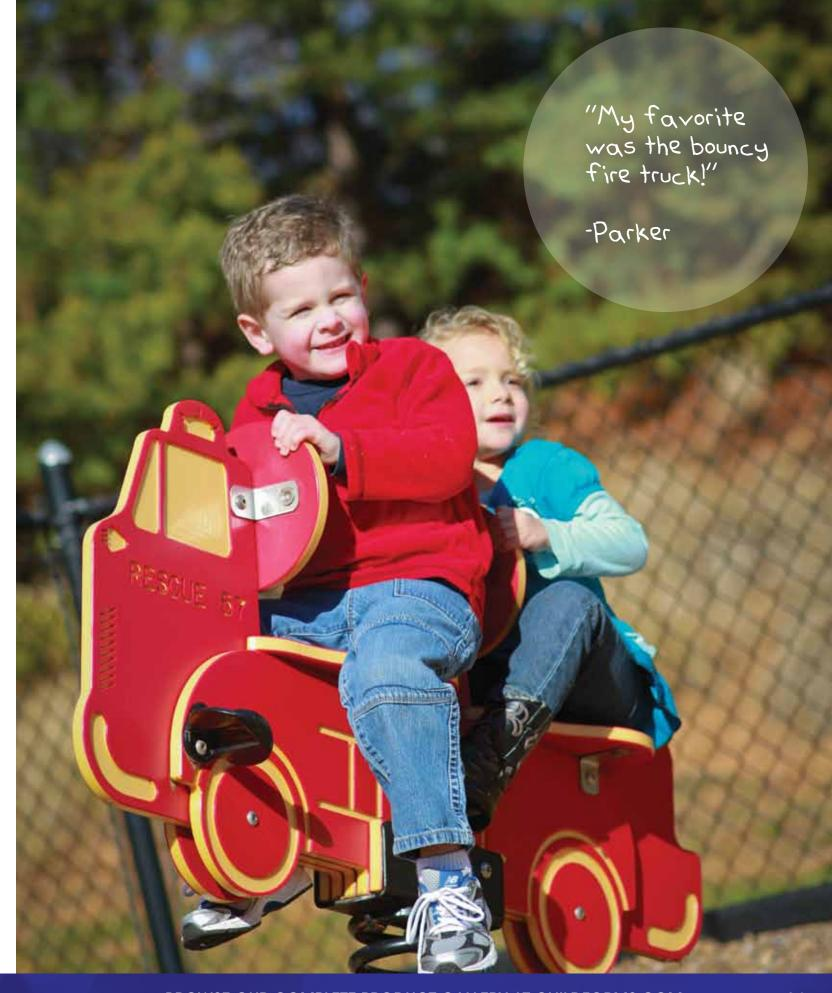




10 Piece FunPods™ **BAL-00010-B (Blue Posts/Yellow Tops)** BAL-00010-G (Green Posts/Tan Tops) Weight 180 lbs.







SPRING RIDERS

Childforms® Spring Riders are constructed of heavy-duty, UV stabilized polyethylene, making them virtually indestructible and maintenance free; complete with powder coated, pinch free springs and all stainless steel hardware. Our Double Seat FunRiders™ offer twice the play value with seats, steering wheels, and foot pegs for comfortable riding, while our Single Seat FunRiders™ are designed with the youngest drivers in mind. The Single Seat FunRiders™ are fully enclosed assuring their safety with toddlers. Recommended Ages 2-6

ACTION VEHICLES FUNRIDERS™ ALL MODELS

Actual Size: 4'-1" x 6'-1" Use Zone: 16'-1" x 28'-1"









Safari Vehicle SPR-00022 Actual Size 6'-1" x 4'-1" Use Zone 18'-1" x 16'-1"

Large Ambulance SPR-00024 Actual Size 6'-1" x 4'-1" Use Zone 18'-1" x 16'-1"



SPRINGY DECKS

Pre-School Sized 12" high deck with center support posts creates a challenging rocking motion for 2-5 year olds. This rider helps coordinate core strengthening and balance.

2 Person Springy Deck SPR-00020 (Shown Left)

Actual Size 2' x 2' 6" Use Zone 16' x 16' 6" Weight 166 lbs.

4 Person Springy Deck SPR-00021 (Not Shown) Actual Size 2' 11" x 2' 11" Use Zone 16' 11" x 16' 11" Weight 189 lbs.



BALANCE WALK

Take the balance beam to new and exciting levels! Two springs provide additional rocking motion to strengthen coordination and challenge balance development.

BAL-00011

Actual Size 8' x 4" Use Zone 22' x 14'-4" Weight 94 lbs.

FREE STANDING PLAY

SINGLE SEAT FUNRIDERS™ **ALL MODELS**

Actual Size 2'-9" x 1'-3" Use Zone 14'-9" x 13'-3" Weight 76 lbs.





Single Seat Fundozer SPR-00015

Single Seat

SPR-00016

Ambulance



Single Seat Fire Truck **SPR-00008**

> Single Seat Race Car **SPR-00009**

DOUBLE SEAT FUNRIDERS™ **ALL MODELS**

Actual Size 1' x 4' Use Zone 13' x 16' Weight 76 lbs.







Double Seat Blue Motorcycle **SPR-00006**



Double Seat Ambulance SPR-00017



Double Seat School Bus **SPR-00007**



Double Seat Yellow Motorcycle **SPR-00003**



Double Seat Fire Truck **SPR-00001**



TO PLACE AN ORDER CALL 1-800-447-3349

TOT CLIMBER

Tot Climbers are a sure way to get little ones moving. Easy access ramp with low step heights, and low reachable sidewalls give toddlers a fun and comfortable way to rise to the challenge of walking. With so many fun ways to build sensory development, the Tot Climbers are a great addition for any day care or classroom!





TETHER BALL (PERMANENT)

A playground classic, 2 3/8" galvanized pole complete with ball and string tether. Tetherball helps with hand-eye coordination as well as lower body development.

FUN-00001



BEAN BAG TOSS

Baggo, Bags, or Cornhole...Many names but tons of fun. Our commercial model of this popular lawn game will outlast the rest. Made of ¾ inch thick plastic sheets with stainless steel hardware.

FUN-00002



FUNHOOP™

Childforms® FunHoopTM is a unique way to provide interactive fun on the playground. Children develop hand-eye coordination, while numeral graphics encourage learning by creating games by numeric value or color. Recommended Ages 2-12

freigh

3 Shell Blue FunHoop™ **FBL-00003**Height 9 ft.
3'-2" x 3'-2"

Weight 61 lbs. including 8' pole

PAINTSTATION™

The PaintStation™ is double sided for optimal play value. Its large, clear polycarbonate paint surface is unbreakable, and the paint shelf is designed to accept standard, reusable paint cups. Recommended Ages 2-6

ART-00002

Actual Size 12" x 48" Use Zone N/A Weight 146 lbs.



ART-00002R

Lexan Panel Replacement Kit

SCHOOL HOUSE

Kids can be anything they imagine in this School House! This one-room outdoor playhouse can be a classroom or puppet theater... the possibilities are endless. The School House features large openings and educational panels; constructed of durable, weather-proof UV stabilized polyethylene. Recommended Ages 2-6

PAN-00001

34

Actual Size 39.5" L x 36" W x 78" H Weight 220 lbs.









FUNTABLE™

This round, multi-purpose table encourages social interaction among children. Constructed of polyethylene, this table provides easy cleanup and years of use. Round edges and recessed hardware provide a smooth, comfortable surface. Recommended Ages 2-6

TBL-00001

Actual Size 48" diameter x 24.25" H 30" Table Top Weight 77 lbs.



FREE STANDING PLAY

BALANCE BEAMS

Childforms® Balance Beams help in the development of balance and coordination. Recommended Ages 2-12



Straight Balance Beam BAL-00001-B/G Actual Size 8' x 4" Use Zone 20' x 12' 4" Weight 50 lbs.



Curved Balance Beam BAL-00002-B/G Actual Size 8' 5" x 2' 3" Use Zone 20' 5" x 14' 3" Weight 60 lbs.

TEETER TOTTERS

Childforms® Teeter Totters are ideal for developing strength and coordination. Available in either a two seat or a four seat model, the teeter totter encourages cooperative play and is sure to be a favorite item on your playground.



SANDBOX PACKAGES

Childforms® sandbox packages are the perfect addition to any playground environment or backyard setting. Constructed of Childforms® Funtimbers™ and available in 3 sizes; each package includes the necessary number of Funtimbers™ and a custom fitted cover. The cover is a polyethylene mesh which allows water through, and the drawstring tightens to keep sand free



*4 X 8 SANDBOX WITH **CORNER TABLE SHOWN**


4 x 8 Sandbox Package SBX-00001 Actual Size 4' 4" x 8' 4" Weight 80 lbs.

8 x 8 Sandbox Package SBX-00002 Actual Size 8' 4" x 8' 4" Weight 100 lbs.

12 x 12 Sandbox Package SBX-00004 Actual Size 12' 4" x 12' 4" Weight 142 lbs.

SANDBOX CORNER TABLE SBX-00003

Actual Size 40.5" L x 40.5" W Weight 38 lbs.



SAND AND WATER **SCHOOLHOUSE**

PAN-00002

Actual Size 5' 2" x 3' 2" Use Zone N/A Weight 240 lbs.





Sand and Water Bowl Covers 500-00007 14" in diameter

Sand and Water Bowl Covers 500-00029 24" in diameter





FREE STANDING PLAY

SAND AND WATER™

Childforms® sand and water tables encourage exploration outdoors. By filling the brightly colored bowls with sand, water and more; children can explore various textures while learning units of measure. Constructed of UV stabilized polyethylene, each bowl is complete with a drain for easy cleaning. Recommended Ages 2-6

Whale Sand & Water Table SWT-00001

Actual Size: 36" L x 72" W x 30" H Use Zone: N/A

Weight 130lbs. freight SHIPPING







Single Bowl Flower

Sand & Water Table

Actual Size: 6' 4" x 4'

SWT-00005

Use Zone: N/A



Single-Bowl Sand & Water Table SWT-00002

Actual Size 29" L x 22" W x 30" H Use Zone N/A Weight 29 lbs.





Double-Bowl Sand & Water Table SWT-00003

Actual Size 71.5" L x 22" W x 30" H Use Zone N/A Weight 67 lbs.











Butterfly Sand & Water Table SWT-00006 Actual Size: 5' 6" x 4' 11" Use Zone: N/A



DOG PARKPlay Structures for Dogs



Dog Hoop **DOG-00004** Actual Size 3' 2" x 3"



Dog Hurdle DOG-00003 Actual Size 2' 11" x 3"



Dog Park Pods BAL-00005



Weave Posts (Set of 5) DOG-00011 Actual Size 12' 6" x 3"



Ground Hoops (Set of 4)

DOG-00010

Actual Size 3' 8" x 11"



Waste Station

DOG-00020

Leash Hitching Post

DOG-00005

Actual Size 1'4" x 1'4"



Pedestal Mounted Drinking Fountain with Round Pet Fountain SAM-00010-B/G



Ramp DOG-00006 Actual Size 152.5" L x 23.5" W x 32" H

Actual Size 187" L x 35" W x 102" H

Actual Size 3' 9" x 2' 8"

SWINGS


Childforms® swings are both affordable and easy to install. They are available in 5 different models; Single Post Swings, T-Swing, Arch Swings, Bi-Pod Swings and H-Swings. Most are available with either belt seats or full bucket seats. All swings are available in either blue or green to match our play structures. Don't forget our swing wear mats to reduce wear under each seat!



QuickShip

ALL SWINGS come with BELT SEATS

> *bucket seat upgrade available upon request. SWG-FullBucket 1 Bay





3.5" SINGLE POST SWINGS

7' top rail

3.5" uprights and top rail

SWG-00031 shown left

Only Offered in Single & Double Bay

Model#	Description	Use Zone	Actual Size
SWG-00031-B/G	1 Bay, 2 Seats	23'2" x 28'	11′ 2″ x 4″
SWG-00032-B/G	2 Bay, 4 Seats	34′ x 28′	22′ x 4″

SWINGS

3.5" T-SWING

Available with Bucket Seats Only

7' top rail

3.5" uprights and top rail

Includes seat and chain assembly

Perfect for smaller spaces or younger children

SWG-00020 shown right

Model#	Description	Use Zone	Actual Size
SWG-00020-B/G	2 Seats	22′ 2″ x 20′	10′ 2″ x 2′ 4″



BI-POD SWINGS

Bi-pod swings offer a high end look without the cost.

8'Top Rail

Includes Galvanized Uprights

Powder Coated Uprights Upgrade

SWG-00051-B shown right

Model#	Description	Use Zone	Actual Size
SWG-00061-B/G	1 Bay, 2 Seats	27′ 10″ x 32′	15′ 10″ x 8′
SWG-00061-PC-B/G	1 Bay, 2 Seats	27′ 10″ x 32′	15′ 10″ x 8′
SWG-00062-B/G	2 Bay, 4 Seats	38′ 10″ x 32′	26′ 10″ x 8′
SWG-00062-PC-B/G	2 Bay, 4 Seats	38′ 10″ x 32′	26′ 10″ x 8′
SWG-00063-B/G	3 Bay, 6 Seats	49′ 11″ x 32′	37′ 11″ x 8′
SWG-00063-PC-B/G	3 Bay, 6 Seats	49′ 11″ x 32′	37′ 11″ x 8′
SWG-00064-B/G	4 Bay, 8 Seats	60′ 11″ x 32′	48′ 11″ x 8′
SWG-00064-PC-B/G	4 Bay, 8 Seats	60′ 11″ x 32′	48′ 11″ x 8′

H-SWINGS

8'Top Rail

Model#	Description	Use Zone	Actual Size
SWG-00071-B/G	1 Bay, 2 Seats	23′ 4″ x 32′	11′ 4″ x 3′ 4″
SWG-00072-B/G	2 Bay, 4 Seats	34′ 5″ x 32′	22′ 5″ x 3′ 4″
SWG-00073-B/G	3 Bay, 6 Seats	45′ 5″ x 32′	33′ 5″ x 3′ 4″
SWG-00074-B/G	4 Bay, 8 Seats	56′ 6″ x 32′	44′ 6″ x 3′ 4″





SWINGS



3.5" ARCH SWINGS

8' top rail
3.5" uprights and top rail
SWG-00042-B shown left

Model#	Description	Use Zone	Actual Size
SWG-00041-B/G	1 Bay, 2 Seats	23′ 4″ x 32′	11′ 4″ x 3′ 4″
SWG-00042-B/G	2 Bay, 4 Seats	34′ 5″ x 32′	22′ 5″ x 3′ 4″
SWG-00043-B/G	3 Bay, 6 Seats	45′ 5″ x 32′	33′ 5″ x 3′ 4″
SWG-00044-B/G	4 Bay, 8 Seats	56′ 6″ x 32′	44′ 6″ x 3′ 4″

DON'T FORGET SWING MATS!

SWING MATS (SHOWN RIGHT) SWG-00005 40" x 40" x 1.5" swing mats 64 lbs. each

42



WORKS GREAT AT SLIDE EXITS TOO!



TIRE SWING

SWG-00016

8'Top Rail Actual Size 16' 3" x 8" Use Zone 28' 3" x 23'



SWING HARDWARE & EXTRAS







HALF BUCKET SEAT WITH CLOSURE 450-00010



FULL BUCKET SEAT 450-0009



BELT SEAT 450-00008



REPLACEMENT PENDULUM **450-00006**



SWING S-HOOK **450-00005-01**



SWING SHACKLE **450-00005**



3/16" REPLACEMENT CHAIN PER FT. **450-00007**

FUNTIMBERS[™]

US Patent 6.418.675 B1

Funtimbers[™] - Your answer to permanently maintaining safety surfacing. Funtimbers™ have rounded corners and no sharp edges, making them safe for any play area, and unlike untreated wood timbers, Funtimbers™ will never rot, decay, splinter or secrete poisonous arsenic.

RECYCLED PLASTIC

8", 9" OR 12" HEIGHTS

PATENTED SNAP-IN-SPIKE

10-YEAR LIMITED WARRANTY

WEEP VENTS FOR DRAINAGE



ECONOMICAL

Funtimbers™ are the most cost-effective, easy-to-install surfacing containment system for your playground. Funtimbers™ are constructed of polyethylene and are extremely durable, yet lightweight, and require far less labor than the conventional wood timber. Once installed, FuntimbersTM are virtually maintenance-free. Our 4' length is easier to work with than 6' timbers. This allows for unlimited varieties of design, and requires only 1 spike for secure installation. Our patented snap-in spike enables the FuntimberTM and spike to ship as one unit, which saves you time and money on installation and prevents loss in shipment.

8" FUNTIMBER™ AND SPIKE FTB-00002

Actual Size 4' 4" L x 8" H x 4" W Weight 10 lbs. 60 per pallet

9" FUNTIMBER™ AND SPIKE FTB-00003

Actual Size 4' 4" L x 9" H x 3" W Weight 10 lbs. 65 per pallet

12" FUNTIMBER™ AND SPIKE FTB-00001

Actual Size 4' 4" L x 12" H x 4" W Weight 12 lbs. 40 per pallet



TO PLACE AN ORDER CALL 1-800-447-3349

FUNTIMBERS™

Playground Borders

FUNTIMBERS™ ADJUSTABLE END KIT

US Patent 6,418,675,B1

Childforms® Adjustable End Kit contains (2) each Adjustable Ends and Filler Ends. By utilizing our Adjustable End Kit, you are able to modify our Funtimbers[™] to a length less than 4' as required. For instance, imagine one side of your playground was exactly 38' long. To utilize our Funtimbers™; which are each 4' long, you would need (10) 4' Funtimbers™ and (1) Adjustable End Kit. You would then cut the tenth Funtimber™ to your exact length needed, and insert the Adjustable End and finish with the filler end. You get a clean, finished appearance which can be installed flush against existing walls, fences, etc... Also, our 8" to 12" conversion kit allows you to use both 8"high and 12" high Funtimbers™ on the same playground, effectively saving you time and money in surfacing and installation costs.

Filler End



Existing Funtimber™

Adjustable End

12" Adjustable End Kit 2-Adjustable Ends and 2-Filler Ends **ADJ-00001**

9" Adjustable End Kit 2-Adjustable Ends and 2-Filler Ends

8" Adjustable End Kit 2-Adjustable Ends and 2-Filler Ends

8" - 12" Conversion Kit Allows for 2 conversions **ADJ-00003**

6" Filler Ends (used with 12" Funtimbers™) 6 Filler Ends per box **ADJ-00012**

4.5" Filler Ends (used with 9" Funtimbers™) 6 Filler Ends per box **ADJ-00009**

4" Filler Ends (used with 8" Funtimbers™) 6 Filler Ends per box

Completed Funtimber™ with Adjustable End and Filler End

OTHER USES FOR FUNTIMBERS"

Funtimbers[™] can also be used for other recreational activity areas, such as beach volleyball pits.



Complete your park or playground setting with these traditional benches and tables. What we offer provides a traditional outdoor furniture look with unsurpassed quality.

DURABILITY OF THERMOPLASTIC AND/OR POWDER COATED FINISHES, WITH THE PERFORMANCE OF STEEL.

MORE COMFORTABLE THAN EXPANDED METAL.

EXCLUSIVE HOT DIP CURING PROCESS.





ADA/WHEELCHAIR ACCESSIBLE RAMP SYSTEMS

U.S. Patent 6.418,675 B1

Childforms® patented wheelchair accessible ramp system is both cost-effective and easy to install. Designed to be used with our FuntimberTM containment system; the ADA ramp provides convenient access to the playground and helps to establish a clear entry-exit point to your playground. Each ADA ramp system includes (1) mounting log and the necessary spikes for anchoring and takes the place of (1) FuntimberTM around your play area border. The full 8", 9" and 12" ADA/Wheelchair ramps include an entrance and exit ramp; while our flush mount ADA ramp contains an entrance only, and is designed to be used when connecting to an existing sidewalk.



12" Ramp System Pictued Above

8" & 9" ADA Ramp System ADA-00008 order with 8" or 9" Funtimbers™

12" ADA Ramp System ADA-00002 order with 12" Funtimbers™

46



Flush Mount ADA Ramp works with either 8", 9" or 12" Funtimbers™ **ADA-00005**

SITE AMENITIES

Benches & Trash Receptacles

SITE AMENITIY OPTIONS

Color Options*: BLK - Black

on all items.

B - Blue **GRY** - Grey G - Green R - Red

Mounting Options*: P - Portable

SM - Surface Mount IG - In Ground

* Please call to confirm mounting configurations & color options as all choices are not available



SAM-TBL10 Arch Top Strap Chair

SAM-SIE09 Strap Planter

6' Arch Top Strap Bench



SAM-BWB03

6' Flat Top Strap Bench



SAM-TRS02

32 Gallon Strap Receptacle




SAM-TBL11

Flat Top Strap Chair

Benches & Trash Receptacles



SAM-TRS03



SAM-BWB09

32 Gallon Ring Receptacle



6' Recycled Plastic Bench without Back



SAM-BWB06 6' Wire Bench with Back

48



32 Gallon Wire Receptacle

SAM-TRS04



6' Ring Bench with Back

6' Recycled Plastic Bench with Back



6' Wire Bench without Back

SITE AMENITIES

Benches & Tables



SAM-TBL09

90" Umbrella



SAM-TBL08

36" Perforated Pedestal Table



SAM-TBL04

6' Perforated Picnic Table



46" Perforated Round Table



SAM-BNB07

6' Perforated Bench without Back



SAM-BWB10

6' Perforated Bench with Back

METAL

Additional Items



SAM-00011-B/G

Barrier Free Pedestal Mount



SAM-00012-B/G

Barrier Free Bi-Level Pedestal Mount



SAM-SIE10

11" Drop Grate Fire Ring



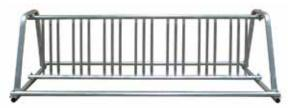
SAM-SIE07

In-Ground Grill



FUN-00004

4 1/2" Post Fan Shaped Board Single Goal



SAM-SIE05

60" A-Frame Bike Rack



FUN-00005 (PAIR)

Official Size Soccer Goal & Net 8' H x 24' W x 4' B x 10' D
NET Sold Separately - FUN-00006



SAM-SIE01-IG/SM

5 Bike Rack 2 3/8" Galvanized



SAM-00013

Standard Aluminum Bleachers 15' L Seats 40

SITE AMENITIES

Signs & Caddys

PLAYGROUND SIGNS







SAFETY SIGNS Weight 29 lbs.


2 - 5 Year Old Safety Sign

SGN-00001 or SGN-00011 for Spanish

5 -12 Year Old Safety Sign SGN-00002 or SGN-00012 for Spanish

2 - 12 Year Old Safety Sign SGN-00003 or SGN-00013 for Spanish

ADA Accessible Playground Sign SGN-00004 or SGN-00014 for Spanish



"CUSTOM" PLAYGROUND RULES SIGN

Playground Rules sign. Your information along the top. Rules available for ages 2-5, 5-12 or 2-12. SGN-00023



TEACHER'S CADDY & ACTIVITY HOOK

These hooks holds items out of reach until you are ready to use them.

First Aid box – Keeps your tissues, Band Aids and medicine safe, dry and organized.

Teachers' bookshelf - Convenient for your "class roll book" and has two coat hooks underneath.

Trash Hanger - Placed at a "child friendly" height this hanger reuses the average grocery store bag.

The Playground Caddie is easy to assemble and has a direct bury footer. All accessories and hardware meet National Playground specifications.

SAM-01001-B (Blue) SAM-01001-G (Green) 5' H Weight 45 lbs.



Shade Structures

Sun protection is an important safety concern on the playground. Our shade material deflects more than 90% of harmful UV rays and has been recognized by the Cancer Association of America. Our shade cloth allows heat to escape while blocking out UV rays, creating a cooler more comfortable shaded environment than solid-sheet roofing material and at half the cost! Our shades are also designed for hassle-free removal of fabric top with the EZ-Glide elbows.





SHADES

All shades include white powder coated posts and Blue, Green or Tan top.

EZ-Glide elbow available for easy removal of the top during winter months or high wind storms.

12' x 12' Shade Structure SHD-001212-B/G/T SHD-001212-B/G/T-SM SHD-EG1212-B/G/T-SM Weight 380 lbs.

14' x 14' Shade Structure SHD-001414-B/G/T SHD-001414-B/G/T-SM SHD-EG1414-B/G/T-SM

18' x 18' Shade Structure SHD-001818-B/G/T SHD-001818-B/G/T-SM SHD-EG1818-B/G/T SHD-EG1818-B/G/T-SM B - BLUE G - GREEN T - TAN SM - SURFACE MOUNT



Ordering Information

What You Need to Know

CONTACT US!

There are many ways to contact us for a quote or to place your order. You can always contact us via telephone or fax your order. Give us a call! We'd be happy to help.

Our hours of operation are Monday - Friday 8:00 AM - 6:00 PM EST.

Phone:

toll free 1-800-447-3349 fax 704-664-1409

Physical Address:

110 Charleston Dr., Suite 106 Mooresville NC 28117

If you prefer e-mail, please use the following email addresses to ensure you receive your information in the most timely manner.

For Quotes:

quotes@childforms.com

For Orders:

sales@childforms.com

For Questions:

customerservice@childforms.com

WARRANTY

Childforms® takes pride in offering one of the best warranties in the playground industry. Please contact us for specific warranty information and details. Installation of any playground equipment over a hard surface such as concrete, asphalt or packed earth may result in serious injury or death from falls. Childforms® recommends consulting the CPSC guidelines for surfacing and use zones for public playground safety. Pricing and specifications of Childforms® products are subject to change without notice.

We are Childforms

A Company History

Thank you for taking a moment to review the 2012 Childforms® catalog. This catalog includes many new and exciting products for your park and playground needs. Started in 1995 by two playground representatives, Childforms® was founded on the principal that by offering quality products at a fair price, with excellent customer service, we could set ourselves apart within the playground industry. Sixteen plus years later Childforms® can now provide everything needed to complete the playground of your dreams. While we continue to grow we stay true to those founding principles of offering the highest quality products at a fair price, and offer unparalleled customer service as well as a loyalty rewards program second to none.

In 2010, Childforms® proudly introduced our new 120,000 square foot Operations Facility to better accommodate our growth and product offerings. By offering specific color combinations and products, we are able to keep the majority of our products in stock for immediate shipment. Most QUICK SHIP items can ship within 5-10 days from receipt of order. Please call to confirm availability if a specific ship date is required.

As always, the safety of children is first and foremost in the design and manufacturing of our products. With that in mind, our products contain no phthalates or other toxic substances. All Childforms® products are engineered to meet or exceed CPSC and ASTM guidelines and standards. Thank you again for your consideration of Childforms® products for your playground needs. Feel free to contact us with any questions or to find a local representative of our products. All products may be subject to minor design changes.



OPERATIONS FACILITY, LENOIR, NC









LOADING DOCKS, LENOIR, NC



110 CHARLESTON DRIVE SUITE 106 MOORESVILLE, NC 28117 800-447-3349 TOLL FREE 704-664-1409 FAX INFO@CHILDFORMS.COM WWW.CHILDFORMS.COM