




Play4Life is a leading distributor of recreation products, including FITIX outdoor fitness equipment. At Play4Life, we believe that people of all ages and abilities need Play, because it is vital in maintaining a healthy and balanced life. Play comes in all forms of recreation and physical activity, and is not only important for our physical fitness, but also for our cognitive health and emotional wellbeing. All of us here at Play4Life are excited that we can have a part in creating healthy communities through Play.

Our FITIX brand of Outdoor Fitness Equipment is commercial grade and designed to withstand some of the harshest outdoor environments. It is a great solution for creating fitness areas at a park, along a walking trail, for senior living facilities, multi-family housing/communities, military training, and even a line designed specifically for children.



### Flexible Design

No matter what your fitness level or goals are, we can design a fitness package to suit your needs. Whether you are wanting a cardio workout, strength-training or a combination, our design staff can create that perfect package.

### **Designed Tough**

Fitix is commercial-grade outdoor fitness equipment, engineered to withstand harsh weather and environments. All materials are environmentally friendly PVC-free and the entire structure is backed by a premium, hassle-free warranty.

- Limited 8-year warranty on posts
- Limited 5-year warranty on moving parts and bearings
- Limited 2-year warranty on any rubber or plastic parts
- Limited 1-year warranty on paint against rust

### **Quick Ship**

Many of our standard products are available to ship within 1-2 weeks. So whether you are in a pinch and need equipment fast to complete your project, or you just can't wait to start to fitness program, FITIX can get you the equipment you need without the long lead times. (Custom products and/or colors do not apply and may take longer.)

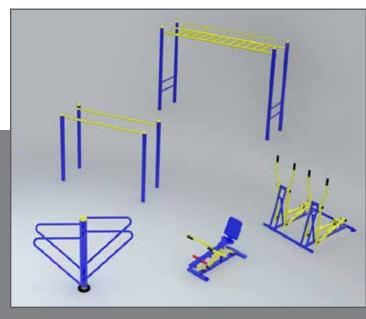
### Want a Quote?

Two easy ways to get a quote for your Outdoor Fitness Equipment:

- Contact your authorized FITIX representative.
   They are the outdoor fitness experts. Ask how they can help you with site planning, surfacing, installation, and all other aspects of your outdoor fitness equipment building experience.
- 2. Not sure who your FITIX representative is? No worries! Contact us at sales@play-4life.com or 844-FIT-PLAY and we can assist you with your quote.

Plus you can place your order any day, any time.









Step-up | Hip Flexor Combo FIT-H47 - Surface Mount Shown

**Muscle Focus:** Develop the quadriceps, hamstrings and calves.



**Dip Station**FIT-L64 - In-Ground Mount

**Muscle Focus:** Chest, shoulders, upper and mid abdominals, forearms and triceps.



Air Walker

FIT-L074 - Surface Mount

**Muscle Focus:** Lower Body, including hips, gluteus maximus and quadriceps.



Sit-up Bench FIT-24AXO - Surface Mount

Muscle Focus: Core



Rowing Machine
FIT-L18A - Surface Mount

Muscle Focus: Upper Back, Lower Back, Shoulders, and Biceps.



Multi-Level Bars

FIT-L53 - In-Ground Mount

Muscle Focus: Chest, shoulders, abs, forearms and triceps.



Pull-up and Dip Station FIT-L73 - Surface Mount

Muscle Focus: Triceps, biceps, shoulders, chest and core.



Chest Press/Lat Pull Down Combo

FIT-H47 - In-Ground Mount

Muscle Focus:



Leg Press

FIT-H69 - In-Ground Mount

**Muscle Focus:** Lower body including thighs, calves and hamstrings.



Elliptical Trainer FIT-L06A - Surface Mount


Muscle Focus: Lower Body, Core, Upper Body.



Bonny Rider (Double)

FIT-L09- Surface Mount

**Muscle Focus:** Upper Back, Shoulders, Biceps, Core and Upper Body.



Multi-Level Pull-up Bars

FIT-L30 - In-Ground Mount

Muscle Focus: Shoulders, biceps, back and chest.



Jump Beam

FIT-L63 - In-Ground Mount

Muscle Focus: Lower Body.



**Leg Press** 

FIT-H49TXO - In-Ground Mount

**Muscle Focus:** Lower body including thighs, calves and hamstrings.



**Elliptical Trainer (Double)** 

FIT-L06 - Surface Mount

Muscle Focus: Lower Body, Core, Upper Body.



Parallel Bars

FIT-L29 - In-Ground Mount

Muscle Focus: Shoulders, Triceps and Pectorials.



**Cross Country** 

FIT-L10A - Surface Mount

Muscle Focus: Lower Body, Chest, Biceps and Shoulders.



**Horizontal Ladder** 

FIT-L34 - In-Ground Mount


Muscle Focus: Shoulders, Triceps and Biceps.





**Tripple Rotator** FIT-H15- In-Ground Mount

Muscle Focus: Upper Back, Lower Back, Core.



Tol-free: 844.Fit.Play

Tai Chi Wheel FIT-H13 - In-Ground Mount

Muscle Focus: Shoulders. Can improve wrist agility.



**Exercise Bike** FIT-H28 - Surface Mount

Muscle Focus: Upper Body, Lower Body.



Air Walker

FIT-H12 - In-Ground Mount

Muscle Focus: Lower Body, including hips, gluteus maximus and quadriceps.



Lat Pull Down

FIT-H01A - In-Ground Mount

Muscle Focus: Chest, Shoulders, Triceps, Core, Upper Back and Biceps.



**Bonny Rider** 

FIT-H14 - In-Ground Mount

Muscle Focus: Upper Back, Shoulders, Biceps, Core and Upper Body.



FIT-H23 - In-Ground Mount

Muscle Focus: Lower Body, Core, Upper Body.



**Hip Flexor** 

FIT-H08 - In-Ground Mount

Muscle Focus: Hip Flexors.



**Cross Country Ski (Double)** 

FIT-H31 - In-Ground Mount

Muscle Focus: Lower Body, Chest, Biceps and Shoulders.



Elliptical Trainer (Children's)

FIT-E29 - In-Ground Mount

Muscle Focus: Lower Body, Core, Upper Body.



Air Walker (Children's)

FIT-E23 - In-Ground Mount

**Muscle Focus:** Lower Body, including hips, gluteus maximums and quadriceps.



Exercise Bike (Children's)

FIT-E24 - In-Ground Mount

 $\textbf{Muscle Focus:} \ \mathsf{Lower Body}, \ \mathsf{Core}, \ \mathsf{Upper Body}.$ 



Upright Bike (Children's)

FIT-E25 - Surface Mount

Muscle Focus: Lower Body, Chest, Biceps and Shoulders.



Leg Press (Children's)

FIT-E26 - In-Ground Mount

**Muscle Focus:** Chest, Shoulders, Triceps, Core, Upper Back and Biceps.



Row Machine (Children's)

FIT-E33 - Surface Mount

**Muscle Focus:** Upper Back, Lower Back, Shoulders, and Biceps.



Climber (Children's)

FIT-E13 - In-Ground Mount

Exercise Focus: It consists of multiple exercise challenges activating balance and climbing skills.



Dip Station (Children's)

FIT-E22 - In-Ground Mount

**Muscle Focus:** Chest, shoulders, upper and mid abdominals, forearms and triceps.



**Chest Press** 

FIT-E30 - In-Ground Mount

**Muscle Focus:** Chest, Shoulders, Triceps, Core, Upper Back and Biceps.

Tol-free: 844.Fit.Play





**Chest Press | Accessible Design Combination** 

FIT-K3417 - In-Ground Mount

Muscle Focus: Chest, Shoulders, Triceps, Core, Upper Back and Biceps.



Lat Pull Down | Accessible Design

FIT-K3481 - In-Ground Mount

Muscle Focus: Strengthens upper back, shoulders, biceps and core.



Press Trainer | Accessible Design

FIT-K3484 - In-Ground Mount

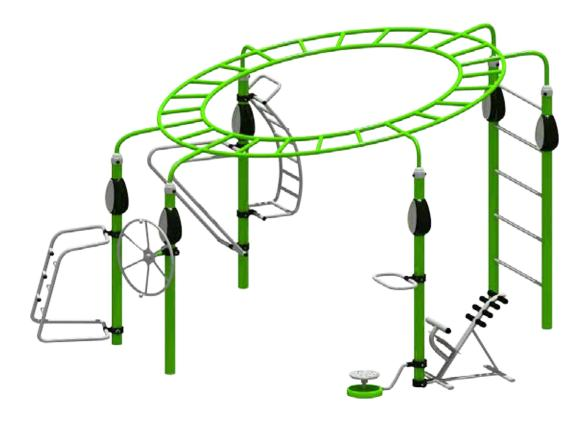
Muscle Focus: Strengthens shoulder and arm muscles.



**Chest Press Vertical | Accessible Design** 

FIT-K3485 - In-Ground Mount

Muscle Focus: Develops chest, front shoulders, upper and mid abs.



## Combo | FIT-K8604

- Climber
  Irip Flexor
  Back Massager
  Triple Pull
  Ladder
  Core Trainer
  Tai Chi Wheel
  Dip Station



# Combo | FIT-K8603

- Triple Pull Up
  Hip Flexor
  Back Massager
  Bicycle
  Core Trainer

- Tai Chi Wheels
- Ladder
- Leg MassagerParallel Bars

# **Fitness Packages**

We offer multi-equipment packages designed for all ages and levels of functional fitness. Packages are ideal if you are seeking an outdoor fitness solution for: a park, fitness trail, hotel/resort, YMCA, multi-family housing or community, senior living facility, and schools.




To see some of our other packages or to create your own, visit us a

### www.GetFitix.com







# **Hig Carbon Steel**

Composition of 0.55%-0.95% carbon, with 0.30%-0.90% manganese. It is very strong and holds shape memory and resistense. Our manufacturing process is very similar to what you might see from some of the large domestic playground manufacturers. For cutting our stell, we utilize a CNC (Computer Numerical Control) Cutting machine, which helps us improve accuracy, efficiency and production.

# **Degreaser and Sand Blaster**

First we use a non- phosporous degreasing agent to remove all oils. Then comes the rotary automatic high-speed sandblasting machine. This is to de-rust any surface rust, but also helps to eliminate any welding stress and improves the adhesions of the powder coating.

# **Powder Coating**

Our powder coating includes a UV stabilzer, thicker coat of paint over the welds, and then goes through a rigorous 800 Salt Spray Test.

# **Bearing Diagram**

Our bearing is assembled with hydraulic equipment, which avoids being over- tightened before it ships out, is dust and waterproof, and completed with anti- theft/tampering cap.

### **Surface Mount**

Surface mounted using any of the two broad types of anchor systems: post-installed anchors and cast-in-place anchors.

#### **In-Ground Mount**

In-ground mounted are embedded into a concrete base, approximately 6-10" below ground level.

#### **Color Combinations**

We can match over 250 custom colors. Special colors order fees may apply.



**CNC Laser Cutting** 



**Degreaser Sand Blasting** 



**Paiting Process** 





Toll-free: 844.Fit.Play Phone: +1.305.477.9233 www.GetFitix.com Miami FL







